# J3C-L20 25Nm Smart Electric Valve Actuator

Type: J3C Model: L20

Available with actuator function: POWER OPEN - POWER CLOSE FAILSAFE MODULATING FAILSAFE MODULATING

*Feature rich* **J**+**J** *multi-voltage smart electric actuator with LED status light and function conversion kits.* 



#### Overview

The J3C-L20 low voltage electric valve actuator from the electric actuator manufacturer J+J offers an impressive list of standard features that include protection against damage from over-torque or condensation, safety features, the ability to have it's standard on-off function changed with user friendly plug & play conversion kits, and a highly visible LED light to offer users continual actuator operational status feedback.

The J3C Failsafe electric actuator is the same on-off J3C actuator but with a simple to install, user friendly 'BSR' failsafe function conversion kit. The J3C BSR failsafe actuator can be set to fail open or fail closed.

The J3C Modulating electric actuator is the same on-off J3C electric actuator but this time with the quick and easy to install 'DPS' modulating function conversion kit. The J3C DPS modulating actuator can be controlled by either a 4-20mA or 0-10V control signal and provides feedback as standard.

The LED light remains constantly lit if the actuator is able to respond to remote commands - if it can't, it flashes. The sequence of the flashes indicates what the reason may be for it being unable to respond.

**J3C Main features** 

#### 12-24 AC (1ph) or DC Voltage range - automatic sensing IP67 Weatherproof, UV protected, corrosion Operating time (0-90° no load) 10 seconds resistant plastic housing. Maximum break torque 25 Nm (221 lb.ins) Maximum operating torque (run/ reseat) 20 Nm (177 lb.ins) LED light gives user continuous visual actuator status feedback - if the LED is flashing, there's 75% Duty rating a problem! IP Rating (IEC 60529) IP67 Working angle Standard (on request) 90° (180° or 270° options) Many protective features as standard - such Mounting ISO:5211 x DIN 3337 F03, F04 & F05 x 14 (std) as over-torque and anti-condensation. Motor switches 2 x SPDT micro switches End of travel confirmation (volt free) 2 x SPDT micro switches Multi-voltage capable, automatically sensed 3.5 W Heater -20° to +70°C (-4 to +158°F) Ambient temperature range Electrical connecting plugs DIN 43650/ ISO4400 & C192 Very user friendly and easy to install - all the electrical connections are external. 1.8 kg Weight **J3C Consumption** Unique plug & play function conversion kits 24V AC At maximum torque 788mA (for power supply sizing x 3) create FAILSAFE & MODULATING function 24V DC At maximum torque 914mA (for power supply sizing x 3) from a standard on-off electric actuator.

#### How this J3C electric 1/4 turn valve actuator works (on-off)

Electrically operated valves are driven by an electric actuator containing a motor and gearbox. On receipt of a continuous voltage signal (not pulse) the motor runs and, via a gearbox in the electric actuator, rotates the valve stem. The motor stops at the desired position (usually 0° or 90°) by an internal cam striking a micro-switch. The valve actuator remains in this position, with the voltage still applied continuously, until switched and a continuous voltage reversing signal (not pulse) is applied, which runs the motor in the opposite direction, reversing the rotation until a separate internal cam strikes a separate micro-switch and stop the motor.

### **J3C-L20 Electric Actuator Specifications**

# J3C-L20 25Nm Smart Electric Valve Actuator

Type: J3C Model: L20

Available with actuator function: POWER O	PEN - POWER CLOSE	FAILSAFE	MODULATING	FAILSAFE MODULATING
Main features of the J3C-L20 electric actuato	pr			
IP67 Weatherproof, UV protected, corrosion resistant Polyamide housing.	standard IEC6052 Ingress of water i is immersed in w 1 m of submersio 850 mm is locate	29 states: Test in harmful qua ater under def on). The lowes d 1000 mm be h a height equ ırface of the w	duration is 30 minu intity shall not be po ined conditions of p t point of enclosures clow the surface of t al to or greater than ater.	ged, the international ites. ossible when the enclosure ressure and time (up to s with a height less than he water, the highest point n 850 mm is located 150
LED light gives user continuous visual actuator status feedback - if the LED is flashing, there's a problem!	actuator's opera there is a proble	ational status. em and the J3	If all is well, the LEC C will not respond f the likely cause. T	indication of the J3C electric D is solidly lit. If it is blinking to remote commands - the he 2 most common are: s engaged (valve jammed?) anual' mode
Many protective features as standard - such as over-torque and anti-condensation.	being drawn an exceeds the par the actuator. Ar power supplied	d compares it ameter, the p n internal the to the power	with pre-set parar ower is cut preven rmostatic heater, e	tantly measures the current meters, if the current draw ting mechanical damage to nergised from the external ures the J3C's internal tem- on could form.
Multi-voltage capable, automatically sensed				he external power being een 12V and 24V AC or DC
Very user friendly and easy to install - all electrical connections are external.	star drive. Electr	ical connectio	ns are made using e	r F05 with a 14mm female xternal DIN plugs supplied ove the actuators cover to
Unique plug & play function conversion kits create <b>FAILSAFE</b> & <b>MODULATING</b> function from a standard on-off electric actuator.	changed by the i	installing of ve		andard on-off functionality g and play function conver-
Manufactured in the EU by J+J	J+J have been de	esigning and m		manufactured by J+J in Spain. ic actuators for over 25 years 30 countries.



# **J3C** Series Smart Electric Actuator

# **Electrical Wiring Connections**

In J+J electric actuators all electrical connections are made externally using the external DIN plugs supplied with the actuator. There is no need to remove the valve actuator's cover to connect electrically. There are no terminals internally to connect to.

J3C ON-OFF & FAILSAFE WIRING (Same connection for either)

# J3C ON-OFF ELECTRIC ACTUATOR

#### Standard function

**Function options:** 

Power open, power close. Stays put on loss of external power. Power remains on at all times.

# **J3C FAILSAFE ELECTRIC ACTUATOR**

### Fails to pre-set position on loss of external power

Power open, power close, fails to pre-set 'safe' position on loss of external power using internal industrial trickle charged rechargeable NiCad battery. Can be set to fail close (NC or normally closed) or fail open (NO or normally open) on loss of external power. The failsafe electric actuator moves to the position command applied at the time external power is restored.

# J3C MODULATING ELECTRIC ACTUATOR

Movement proportional to input signal

Power is applied continuously. Movement of valve actuator is then controlled by an internally fitted digital positioner and is proportional to changes supplied in an input control signal. This input signal is typically 0-10VDC, or 4-20mA. An output signal is supplied as standard providing closed loop control. Fails closed on loss of control signal (or see configuration options below), stays put on loss of external power.

Configuration options:

- 1) Closes on loss of control signal
- 2) Opens on loss of control signal
- 3) Stays put on loss of control signal

# J3C FAILSAFE MODULATING ACTUATOR

Combination of failsafe & modulating kits above:

Uses battery failsafe system and digital positioner plug and play function conversion kits to provide fail to safe position function on loss of external power in a modulating application.

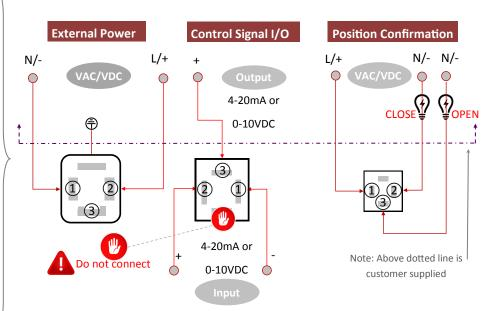
# **NOTE ON POWER SUPPLIES**

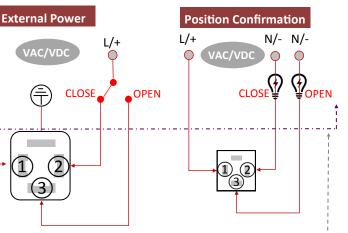
It is imperative that the power supply has sufficient capacity to drive the J3C electric actuator. Ensure that safety factor of 3 is used to cover inrush on start-up, and for increased draw over time as the brushed DC motor wears.



# **J3C MODULATING WIRING**


N/-





Note: Above line above is customer supplied

#### **J3C-L20** Dimensions



ISO5211 Mounting	F03	F04	F05
Mounting PCD (mm)	36	42	50
Drive Standard)		14mm	
,			
Drive (Optional)	9mm or 11mm		
Drive (Optional)	9	11110111	[[]]]]]



#### **J3C Materials of construction:**

Housing	Anti-corrosive Polyamide
Fasteners	Stainless steel
Gears	Polyamide (speed reducing) & steel
Shaft	Stainless steel
Output drive	Zamac
Position indicator	Clear Polyamide

### **J3C** Plug & Play function conversion kits:

Failsafe and/or modulating function is quick and easy to achieve in the J3C smart electric actuator by the fitting of the user friendly failsafe and/or modulating plug & play function conversion kits to the standard on-off J3C smart valve actuator. When actuated valves are ordered with failsafe, modulating or failsafe modulating function, J+J install and test the plug and play function conversion kits. They can however easily be retro-fitted to J3C smart electric actuators should the on-off function requirement, supplied as standard, change.

Fitting both plug and plug function conversion kits creates failsafe modulating functionality.



