# **PHILIPS** Lighting



# CorePro LED PLC

# CorePro LED PLC 6.5W 840 4P G24q-2

Philips CorePro LED PLC is the ideal uplamping solution for downlights in a wide range of general lighting applications. It integrates a LED light source into a traditional fluorescent form factor to offer superb energy savings over a lifetime that's twice as long as fluorescent alternatives.

#### **Product data**

General Information	
Cap-Base	G24Q-2 [ G24q-2]
Nominal Lifetime (Nom)	30000 h
Switching Cycle	50000X
B50L70	30000 h
Light Technical	
Color Code	840 [ CCT of 4000K]
Luminous Flux (Nom)	700 lm
Luminous Flux (Rated) (Nom)	700 lm
Correlated Color Temperature (Nom)	4000 K
Color Consistency	<6
Color Rendering Index (Nom)	83
LLMF At End Of Nominal Lifetime (Nom)	70 %

Operating and Electrical	
Input Frequency	30000-80000 Hz
Power (Rated) (Nom)	6.5 W
Lamp Current (Max)	300 mA
Lamp Current (Min)	150 mA
Starting Time (Nom)	0.5 s
Warm Up Time To 60% Light (Nom)	0.5 s

Power Factor (Nom)	0.9
Voltage (Nom)	20-50 V
Temperature	
T-Ambient (Max)	35 °C
T-Ambient (Min)	-20 °C
T-Storage (Max)	65 °C
T-Storage (Min)	-40 °C
T-Case Maximum (Nom)	66 °C
Controls and Dimming	
Dimmable	No
Mechanical and Housing	
Product Length	100 mm
Approval and Application	
Energy Saving Product	Yes
Energy Efficiency Label (EEL)	A+
Approval Marks	TUV CE marking RoHS compliance KEMA Keur
	certificate

# CorePro LED PLC


9 kWh		
871869654121000		
CorePro LED PLC 6.5W 840 4P G24q-2		
8718696541210		
929001201102		

Numerator - Quantity Per Pack	1		
Numerator - Packs per outer box	10		
Material Nr. (12NC)	929001201102		
Net Weight (Piece)	0.078 kg		

#### Warnings and Safety

• NOTES: The overall energy efficiency and light distribution of any installation that uses these lamps are determined by the design of the installation.


#### **Dimensional drawing**




Product	D1	D2	A1	A2	A3
CorePro LED PLC 6.5W 840 4P G24q-2	24.3 mm	28.4 mm	105.8 mm	125 mm	140.6 mm

LEDtube PLC 6.5W G24q-2/840 4P

#### Photometric data






LEDtube PLC 100mm 9W G24Q-3 840 1000lm


# CorePro LED PLC

#### Photometric data




PLC /830, /840


#### Lifetime




LEDtube PLC 100mm 7W G24Q-2 830 650lm



LEDtube PLC 100mm 7W G24Q-2 830 650lm



LEDtube PLC 100mm 7W G24Q-2 830 650lm




LEDtube PLC 100mm 7W G24Q-2 830 650lm

3

### CorePro LED PLC

Lifetime



LEDtube PLC 100mm 7W G24Q-2 830 650lm



© 2017 Philips Lighting Holding B.V. All rights reserved. Philips Lighting reserves the right to make changes in specifications and/or to discontinue any product at any timewithout notice or obligation and will not be liable for any consequences resulting from the use of this publication.

www.lighting.philips.com 2017, May 26 - data subject to change